ACACIA

FLOOR PLAN

BLOCK A

LEVELS	UNITS
01	A-108, A-109
02	A-208, A-213, A-214
03	A-308


SUITE AREA 665 ^{sq.ft.} / 61.8 ^{sq.m.} TERRACE AREA 129 sq.ft. / 12 sq.m. TOTAL AREA 794.2 Sq.ft. / 73.79 Sq.m.

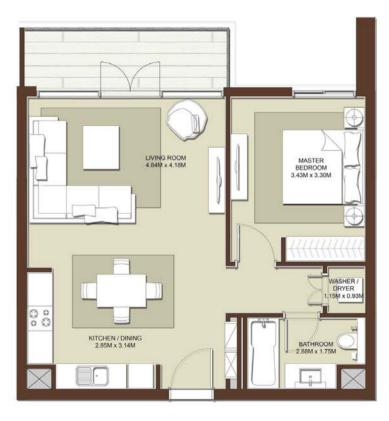
		rs
	LEVELS	UNITS
,	01	A-110
	02	A-215

671 Sq.ft. / 62.37 Sq.m. TERRACE AREA 129 Sq.ft. / 12 Sq.m.

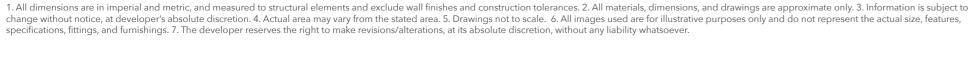
SUITE AREA

TOTAL AREA 800 Sq.ft. / 74.37 Sq.m.













BLOCK A

UNITS
A-212
A-312, A-314
A-408, A-412, A-414
A-508, A-512, A-514
A-608, A-612, A-614
A-708, A-712, A-714
A-812

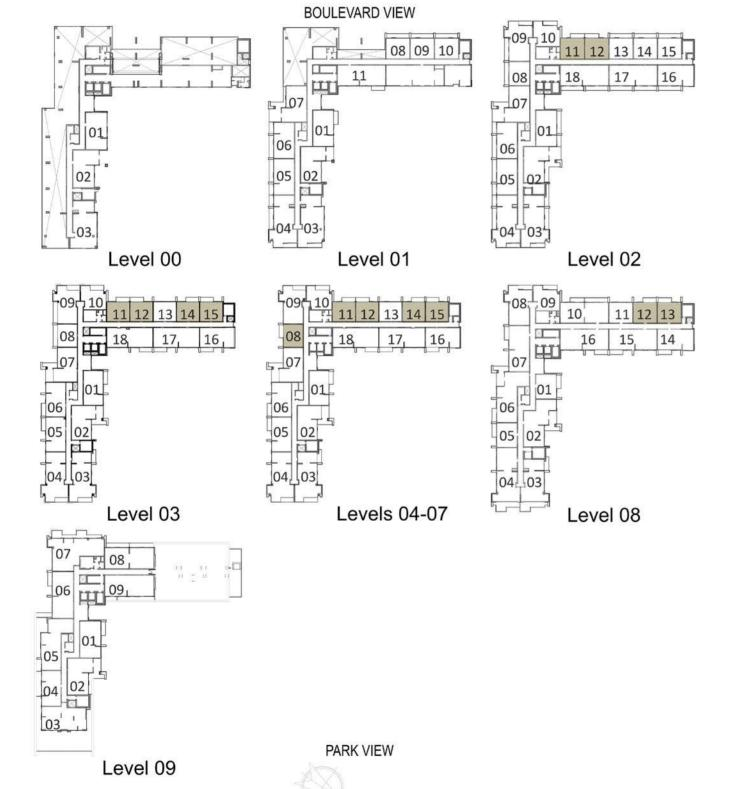
665 Sq.ft. / 61.8 Sq.m.

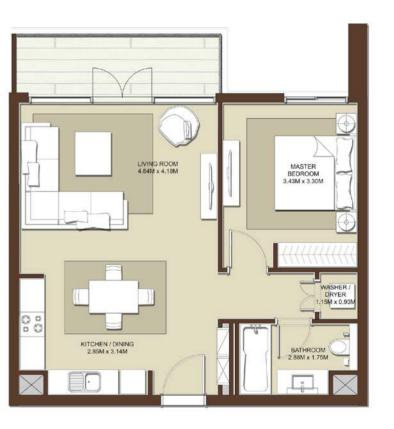
TERRACE AREA 77 Sq.ft. / 7.18 Sq.m.

TERRACE AREA (Lvl 2-7, units 12) 82 Sq.ft. / 7.65 Sq.m.

TOTAL AREA

742-747 ^{sq.ft.} /68.98-69.45 ^{sq.m.}			
LEVELS	UNITS		
02	A-211		
03	A-311, A-315		
04	A-411, A-415		
05	A-511, A-515		
06	A-611, A-615		
07	A-711, A-715		
08	A-813		
St	JITE AREA		
670 s	670 Sq.ft. / 62.3 Sq.m.		
TER	TERRACE AREA		
77 ^s	77 Sq.ft. / 7.18 Sq.m.		
TERRACE AREA (Lvl 2-7, units 11)			
83 ^{Sq.ft.} / 7.74 ^{Sq.m.}			
TOTAL AREA			
747-753 ^{sq.ft} /69.48-70.04 ^{sq.m.}			












BLOCK A

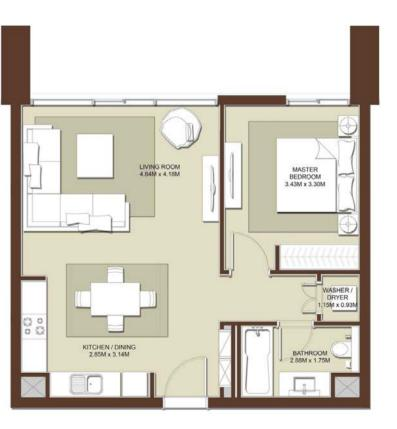
LEVELS	UNITS
03	A-313
04	A-413
05	A-513
06	A-613
07	A-713
80	A-811

SUITE AREA 665 sq.ft. / 61.8 sq.m.

> TERRACE AREA 0 Sq.ft. / 0 Sq.m.

TOTAL AREA 665 Sq.ft. / 61.8 Sq.m.














LEVELS	UNITS
02	A-210
03	A-310
04	A-410
05	A-510
06	A-610
07	A-710
08	A-809
	IITE AREA

738 Sq.ft. / 68.63 Sq.m.

87 Sq.ft. / 8.09 Sq.m.

TERRACE AREA

TOTAL AREA 825 Sq.ft. / 76.73 Sq.m.

















LEVELS UNITS		
08 A-801		
SUITE AREA 683 sq.ft. / 63.43 sq.m.		
TERRACE AREA 77 Sq.ft. / 7.18 Sq.m.		
TOTAL AREA 760 sq.ft. / 70.61 sq.m.		



















BLOCK A

LEVELS	UNITS
01	A-101
03	A-301, A-316
04	A-401, A-416
05	A-501, A-516
06	A-601, A-616
07	A-701, A-716
08	A-814
09	A-901

SUITE AREA 995 Sq.ft. / 92.5 Sq.m.

TERRACE AREA 77 Sq.ft. / 7.18 Sq.m.


TOTAL AREA 1072 Sq.ft. / 99.68 Sq.m.

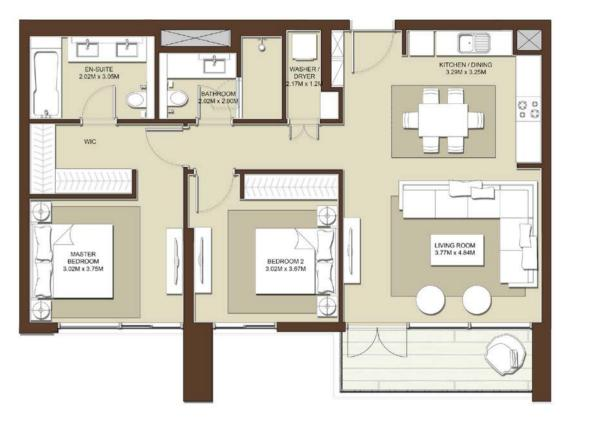
LEVELS	UNITS
03	A-305, A-306
04	A-405, A-406
05	A-505, A-506
06	A-605, A-606
07	A-705, A-706

SUITE AREA 993 Sq.ft. / 92.28 Sq.m.

TERRACE AREA 79 Sq.ft. / 7.30 Sq.m.

TOTAL AREA 1072 sq.ft. / 99.58 sq.m.













BLOCK A

LEVELS	UNITS	
01	A-105, A-106	
02	A-201, A-205, A-206	
SUITE AREA 993 sq.ft. / 92.31 sq.m.		

TERRACE AREA 195 sq.ft. / 18.07 sq.m.

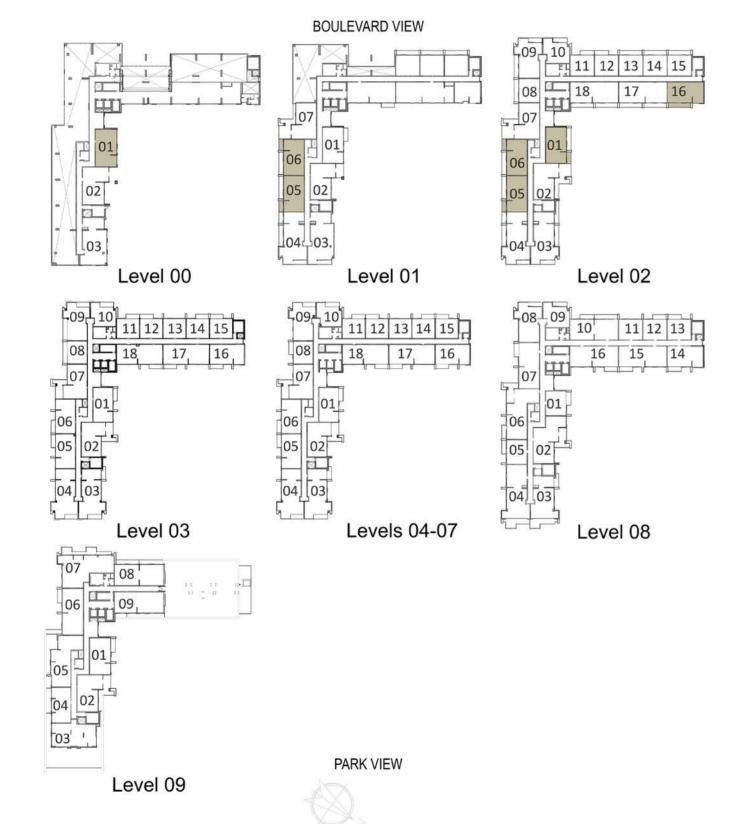
TOTAL AREA 1187^{sq.ft.} /110.38 ^{sq.m.}

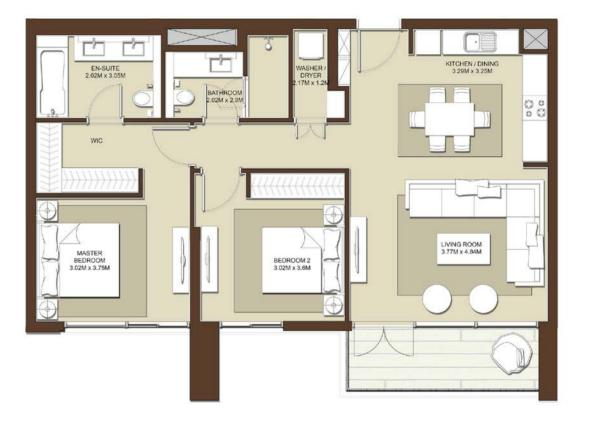
LEVELS	UNITS
02	A-216
	SUITE AREA sq.ft. / 92.41 sq.m.
	RRACE AREA

129 Sq.ft. / 12 Sq.m. TOTAL AREA

1124^{Sq.ft.} / 104.41 ^{Sq.m.}

LEVELS	UNITS
00	A-001
SUITE AREA 995 sq.ft. / 92.46 sq.m.	
	RRACE AREA sq.ft. / 62.43 sq.m.
	OTAL AREA 'sq.ft. / 154.89 sq.m.



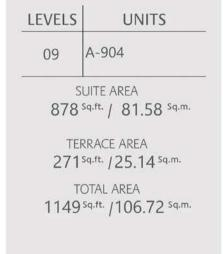




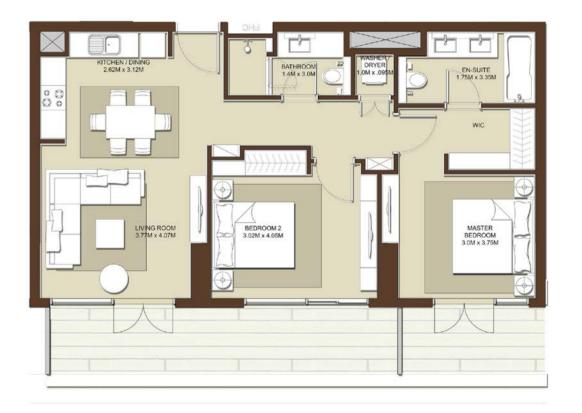




















BLOCK A

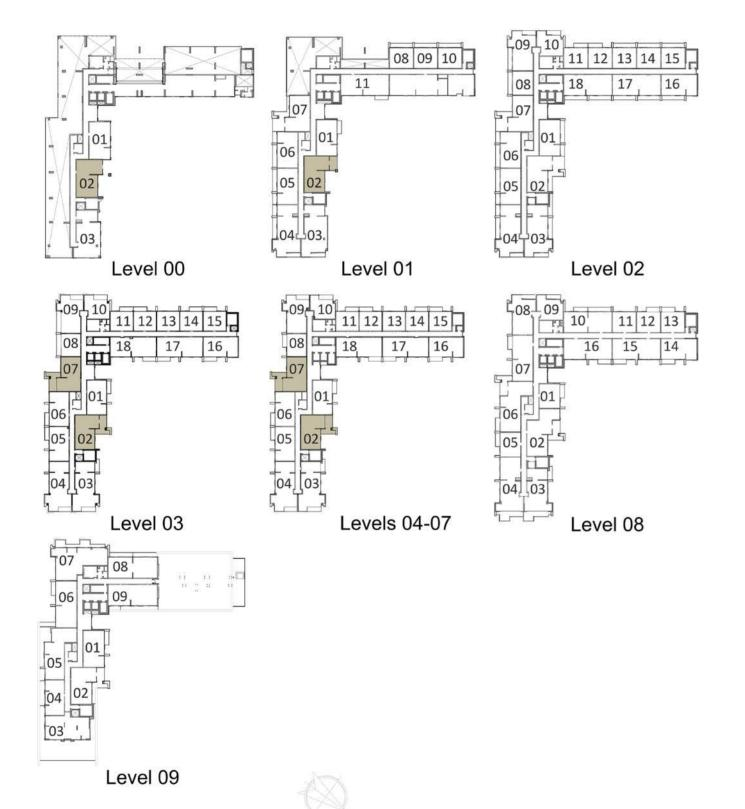
LEVELS	UNITS
03	A-302, A-307
04	A-402, A-407
05	A-502, A-507
06	A-602, A-607
07	A-702, A-707
S	SUITE AREA sq.ft. / 100.75 sq.m.

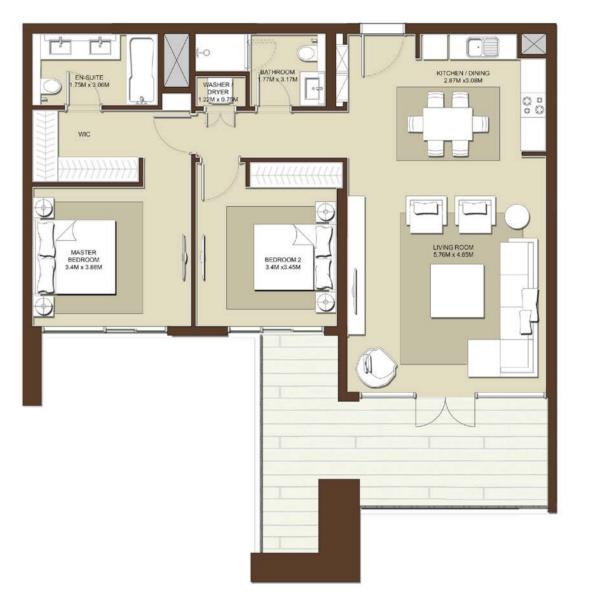
TERRACE AREA 247 sq.ft. / 23.01 sq.m.

TOTAL AREA 1332 sq.ft. / 123.76sq.m.

LEVELS	UNITS
00	A-002
	UITE AREA Sq.ft. / 101.09 Sq.m.
	RRACE AREA sq.ft. / 68.19sq.m.
	OTAL AREA sq.ft. / 169.28 sq.m.

LEVELS	UNITS
01	A-102
S	UITE AREA
1086	Sq.ft. / 100.86 Sq.m.
TEI	RRACE AREA
145	sq.ft. / 13.50sq.m.
T	OTAL AREA
1221	Sq.ft. / 114.36 Sq.m









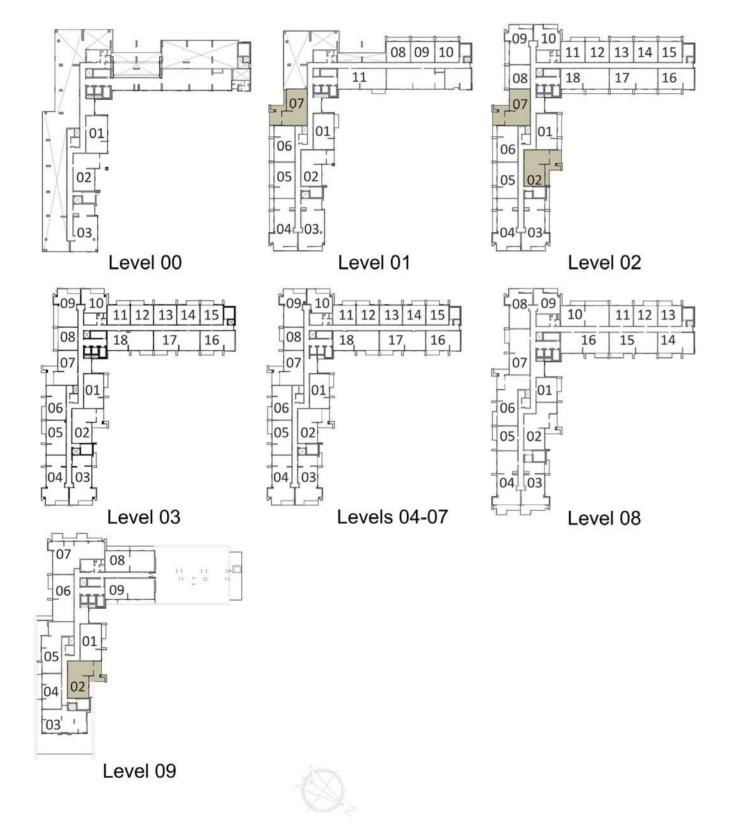


LEVELS	UNITS
01	A-107
	UITE AREA Sq.ft. /100.74 Sq.m.
	RRACE AREA sq.ft. / 35.20sq.m.
	OTAL AREA sq.ft. / 135.94 sq.m.
LEVELS	UNITS

LEVELS	UNITS
02	A-202
	UITE AREA Sq.ft. /100.86 Sq.m.
1,000	RRACE AREA sq.ft. / 39.54sq.m.
	OTAL AREA

1511	34.7. / 140.4034
LEVELS	UNITS
02	A-207
S	UITE AREA
1084 Sq.ft. / 100.74 Sq.m.	
	RRACE AREA sq.ft. / 30.50sq.m.
1000	OTAL AREA sq.m. 131.24 sq.m.
LEVELS	UNITS
00	A 002

LEVELS	UNITS
09	A-902
_	UITE AREA ^{Sq.ft.} /100.78 ^{Sq.m.}
	RRACE AREA sq.ft. / 31.56sq.m.
	OTAL AREA sq.ft. /132.34 sq.m.














BLOCK A

LEVELS	UNITS
02	A-209
03	A-309
TER	RACE AREA Gg.ft. / 20.08 Sq.m.
	OTAL AREA
1346	Sq.ft. / 125.10 Sq.m.

LEVELS 04	UNITS A-409
05	A-509
06	A-609
07	A-709
08	A-808
	JITE AREA ^{Sq.ft.} / 105.16 ^{Sq.m.}

TOTAL AREA 1214 Sq.ft. / 112.81 Sq.m.














LEVELS	UNITS
08	A-803
	UITE AREA Sq.ft. / 116.38 Sq.m.
A STATE	RRACE AREA Sq.ft. / 29.04 Sq.m.
	OTAL AREA Sq.ft. / 145.42 Sq.m.













BLOCK A

LEVELS	UNITS
03	A-317
04	A-417
05	A-517
06	A-617
07	A-717

SUITE AREA 1323 ^{sq.ft.} /122.87 ^{sq.m.}

TERRACE AREA 77 Sq.ft. / 7.18 Sq.m.

TOTAL AREA 1400 sq.ft. / 130.05 sq.m.

LEVELS	UNITS
01	A-111
03	A-318
04	A-418
05	A-518
06	A-618
07	A-718

SUITE AREA 1334 sq.ft. /124.00 sq.m.

TERRACE AREA 76 Sq.ft. / 7.12 Sq.m.

TOTAL AREA 1411 sq.ft. / 131.12 sq.m.








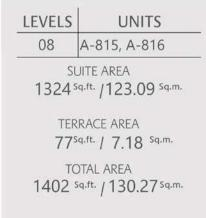






LEVELS UNITS	
02	A-217
1323 s	JITE AREA q.ft. /122.95 sq.m. RACE AREA
	q.ft. / 24.13 Sq.m.
	OTAL AREA iq.ft. / 147.08 sq.m.

LEVELS	UNITS
02	A-218
1332	JITE AREA Sq.ft. /123.81 Sq.m.
	RACE AREA Gq.ft. / 24.85 Sq.m.
	OTAL AREA sq.ft. / 148.66 sq.m.













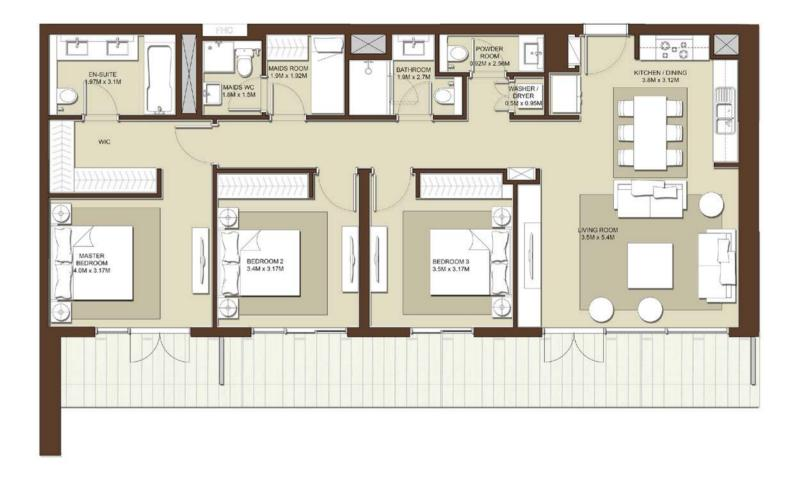




LEVELS UNITS	
09	A-909
SUITE AREA 1337 sq.ft. / 124.17 sq.m.	
TERRACE AREA 285 sq.ft. / 26.51 sq.m.	
TOTAL AREA	

1622 Sq.ft. / 150.68 Sq.m.













LEVELS	UNITS
01	A-104
1474	SUITE AREA Sq.ft. / 136.93 Sq.m. ERRACE AREA [Sq.ft. / 25.41 Sq.m.
	TOTAL AREA 7 Sq.ft. /162.34 Sq.m.

LEVELS	UNITS	
02	A-203	
SUITE AREA 1479 sq.ft. / 137.44sq.m.		
	RRACE AREA)Sq.ft. / 28.82 Sq.m.	
	OTAL AREA 9 Sq.ft. / 166.26 Sq.m.	

LEVELS	UNITS	
02	A-204	
	SUITE AREA 1470 sq.ft. / 136.59 sq.m.	
	RRACE AREA Lsq.ft. / 25.41 sq.m.	
	OTAL AREA Sq.ft. /162.00 Sq.m.	













BLOCK A


LEVELS	UNITS
03	A-303
04	A-403
05	A-503
06	A-603
07	A-703

1475 Sq.ft. / 137.04 Sq.m.

TERRACE AREA 148 Sq.ft. / 13.79 Sq.m.

TOTAL AREA 1623 Sq.ft. /150.83 Sq.m.

LEVELS	UNITS
03	A-304
04	A-404
05	A-504
06	A-604
07	A-704
	Sq.ft. / 136.56 Sq.m. ERRACE AREA













LEVELS	UNITS
01	A-103
SUITE AREA 1538 sq.ft. / 142.87sq.m.	
TERRACE AREA 77 sq.ft. / 7.21sq.m.	
TOTAL AREA 1615 sq.ft. / 150.08 sq.m.	














LEVELS	UNITS	
03	A-003	
SUITE AREA 1404 sq.ft. / 130.43 sq.m.		
TERRACE AREA 1139 Sq.ft. /105.84Sq.m.		
TOTAL AREA 2543 sq.ft. / 236.27 sq.m.		













LEVELS	UNITS	
08	A-804	
SUITE AREA 1570 sq.ft. / 145.91sq.m.		
TERRACE AREA 236 sq.ft. / 21.98 sq.m.		
TOTAL AREA 1807 sq.ft. / 167.89sq.m.		














LEVELS	UNITS	
09	A-907	
SUITE AREA 1695 sq.ft. /157.52 sq.m.		
TERRACE AREA 330 sq.ft. / 30.62 sq.m.		
The state of the s	DTAL AREA sq.ft. /188.14 sq.m.	














LEVELS	UNITS
08	A-807
	JITE AREA
	RACE AREA 69.ft. / 16.95 Sq.m.
	DTAL AREA Sq.ft. /134.31 Sq.m.













LEVELS	UNITS
09	A-905
	JITE AREA q.ft. / 131.54 sq.m.
	RACE AREA q.ft. / 47.98 sq.m.
	OTAL AREA 6q.ft. /179.52 sq.m.



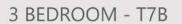












LEVELS	UNITS
08	A-806
1482	JITE AREA Sq.ft. / 137.71 sq.m.
224	Sq.ft. /20.79 Sq.m.
	OTAL AREA 59.ft. /158.50 59.m.













LEVELS	UNITS
09	A-906
	JITE AREA
	RACE AREA
TOTAL AREA 1458 sq.ft. / 135.43 sq.m.	












BLOCK A

LEVELS	UNITS
08	A-802
	JITE AREA 19.ft. / 130.07 sq.m.
	RACE AREA
TC	TAL ARFA

1652 Sq.ft. / 153.47 Sq.m.












LEVELS	UNITS
08	A-810
	JITE AREA q.ft. /124.09 Sq.m.
1,121	RACE AREA q.ft. / 25.64 sq.m.
-	OTAL AREA 19.ft. / 149.73 Sq.m.













UNITS

LEVELS

09	A-903
138	SUITE AREA O sq.ft. / 128.29 sq.m.
-7	TERRACE AREA
189	3 ^{Sq.ft.} 175.89 ^{Sq.m.}
	TOTAL AREA
327	4 Sq.ft. / 304.18 Sq.m.



1. All dimensions are in imperial and metric, and measured to structural elements and exclude wall finishes and construction tolerances. 2. All materials, dimensions, and drawings are approximate only. 3. Information is subject to

change without notice, at developer's absolute discretion. 4. Actual area may vary from the stated area. 5. Drawings not to scale. 6. All images used are for illustrative purposes only and do not represent the actual size, features, specifications, fittings, and furnishings. 7. The developer reserves the right to make revisions/alterations, at its absolute discretion, without any liability whatsoever.














LEVELS	UNITS
09	A-908
100	JITE AREA q.ft. / 124.37 sq.m.
-	RACE AREA q.ft. / 25.60 sq.m.
	DTAL AREA 5q.ft. / 149.97 sq.m.



